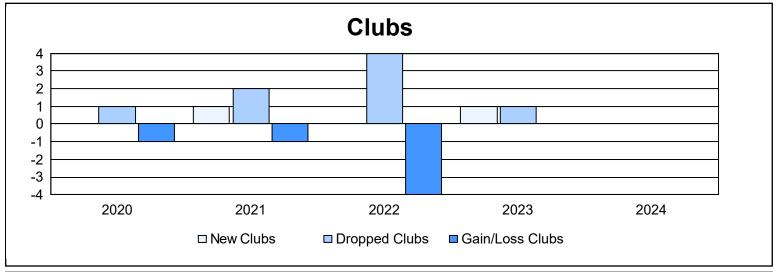
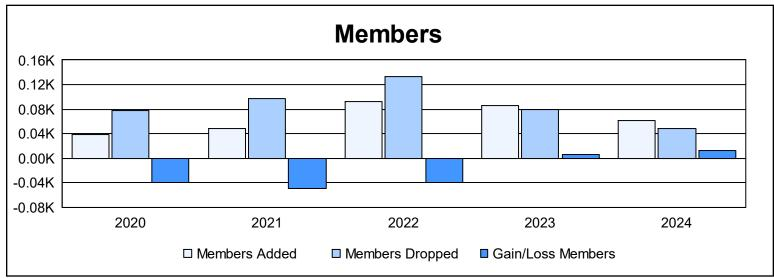
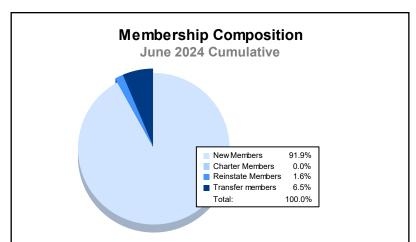
District 14 K

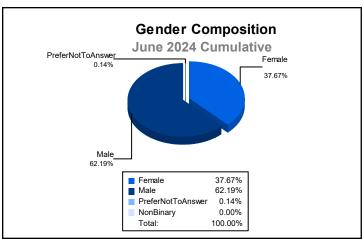
As of June 2024 Cumulative

Year	New Clubs	Dropped Clubs	Gain/ Loss Clubs	New Members	Charter Members	Reinstate Members	Transfer Members	Total Member Added	Total Members Dropped	Gain/ Loss Members
2019-2020	0	1	-1	30	0	7	2	39	78	-39
2020-2021	1	2	-1	23	20	1	4	48	97	-49
2021-2022	0	4	-4	80	0	3	10	93	133	-40
2022-2023	1	1	0	56	21	3	6	86	80	6
2023-2024	0	0	0	57	0	1	4	62	49	13
Average	0	2	-1	49	8	3	5	66	87	-22









MBR0065 Page 2 of 2 8/14/2024 5:24:54PM